

Anne Lourens Managing Director GSE Dispensing



25 - 27 September - Chicago LABELEXPO AMERICAS 2018 www.labelexpo-americas.com

Understanding Inhouse ink logistics

- GSE at a glance
- Introduction to inhouse ink logistics
- Lean ink management
- Automated ink dispensing
- Reusing of press return inks
- Color matching inks
- Traceability
- Summary





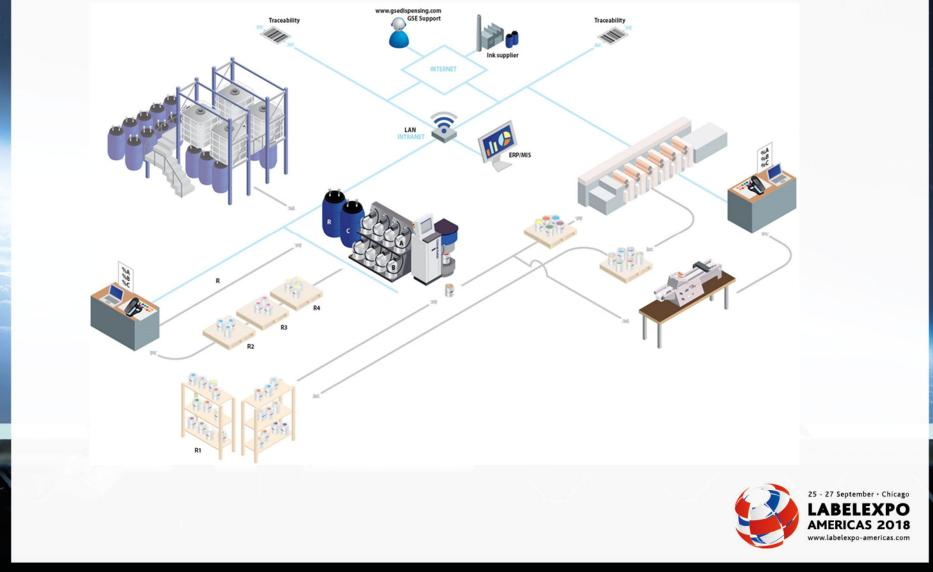
GSE at a glance



- GSE delivers robust, fast and smart dispensing equipment, software and services
- To minimize ink-related waste in the printing workflow
- More than 40 years experience in graphics, textiles and coating
- Headquarters in the Netherlands, with local presence in USA, Brazil and Czech Republic
- Global network of sales agents and service representatives
- > 1700 installations, world-wide



Inhouse ink logistics



Lean ink management

"Eliminate the expenditure of all ink-related resources for any goal other than the creation of value for the end customer"



Overproduction



Defects

Transport



Inventory



Motion



Overprocessing



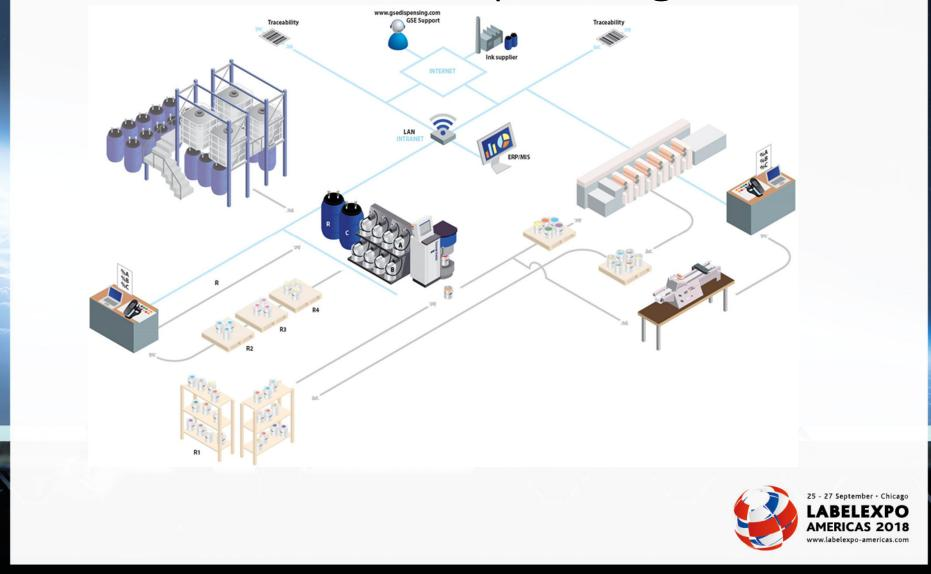
Waiting







Automated ink dispensing



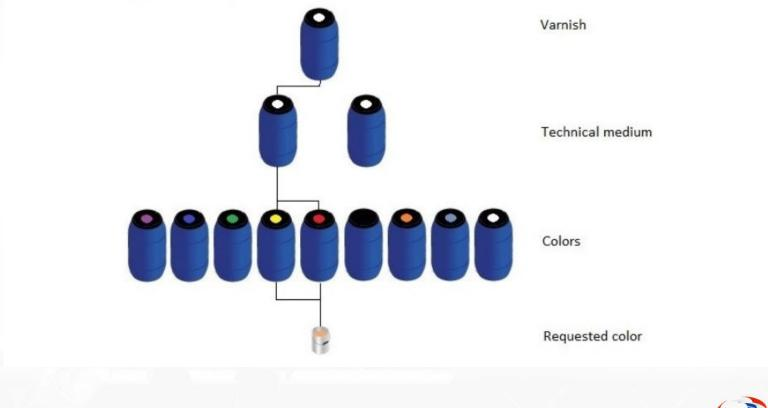
Automated ink dispensing

- Dispense recipes made from base components automatically
- Instant availability of exact colors
- Precise quantities for the job
- No need to purchase ready-mixed colors, or excess amounts "just-incase"
- Ordering base components saves transport, warehousing and administration costs
- Supply chain management





Standardization trend in industry





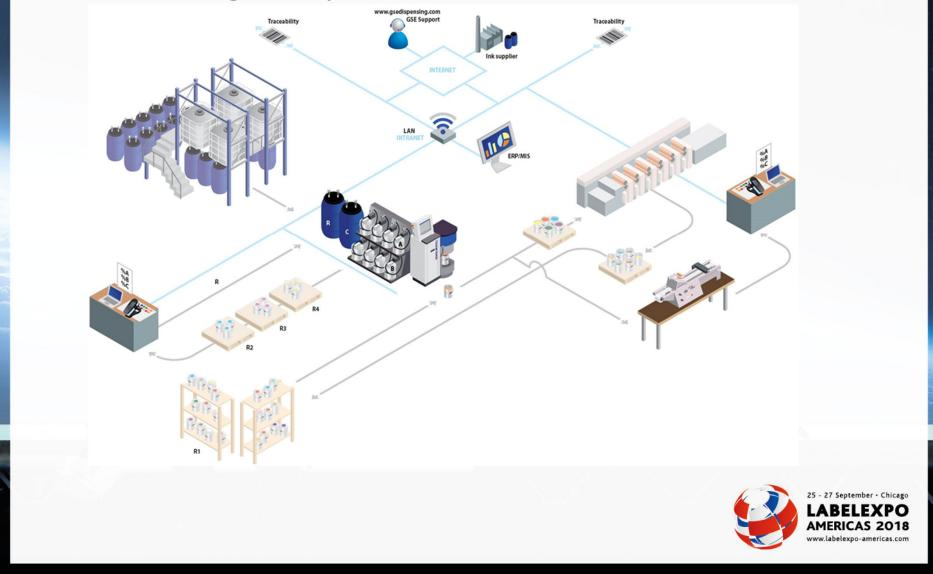
Hardware selection parameters

- Ink type used (SB, WB, UV or LED)
- Ink viscosity and rheology
- Production batch sizes and accuracy
- Required production capacity
- Number and type of base components
- Current and future workflows



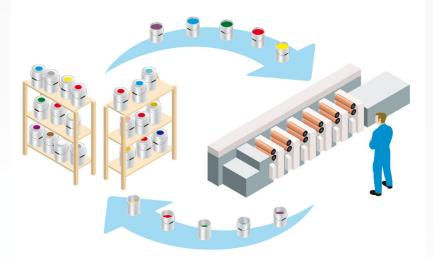


Reusing of press return inks



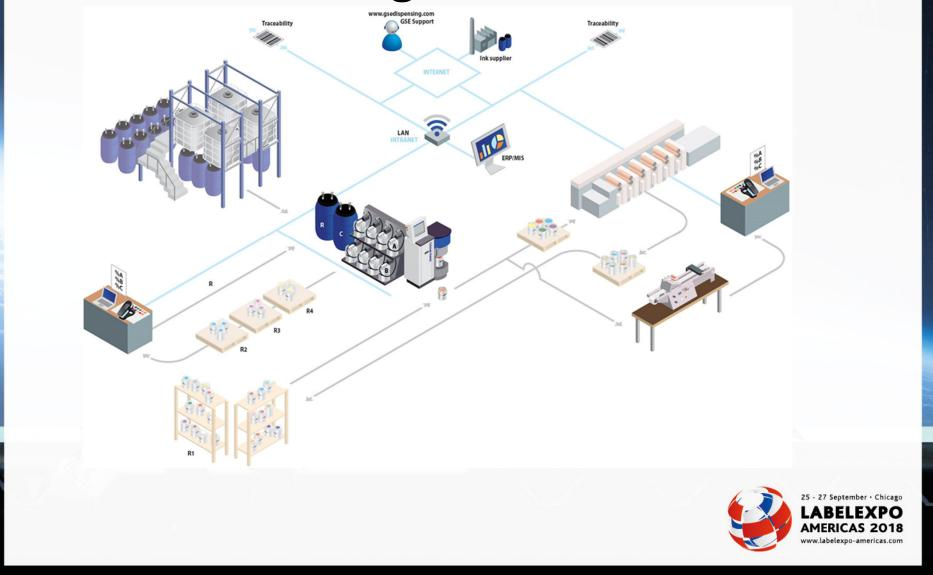
Reusing of press return inks

- By individual containers
- By producing 'clusters'
 - Collect return inks
- By using 'substitutes'
- Prepare or reserve returns






Color matching



New colors

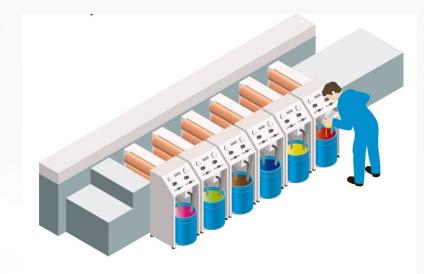
- Mix samples with formulas or by component dispensing
- By using experience and eye judgment
- Or with a spectrophotometer and color formulation software (CFS)
- Sent new formulas from CFS directly to Ink management software
- Reuse the returned ink for constructing another color
- Use a test press to boost printing press productivity





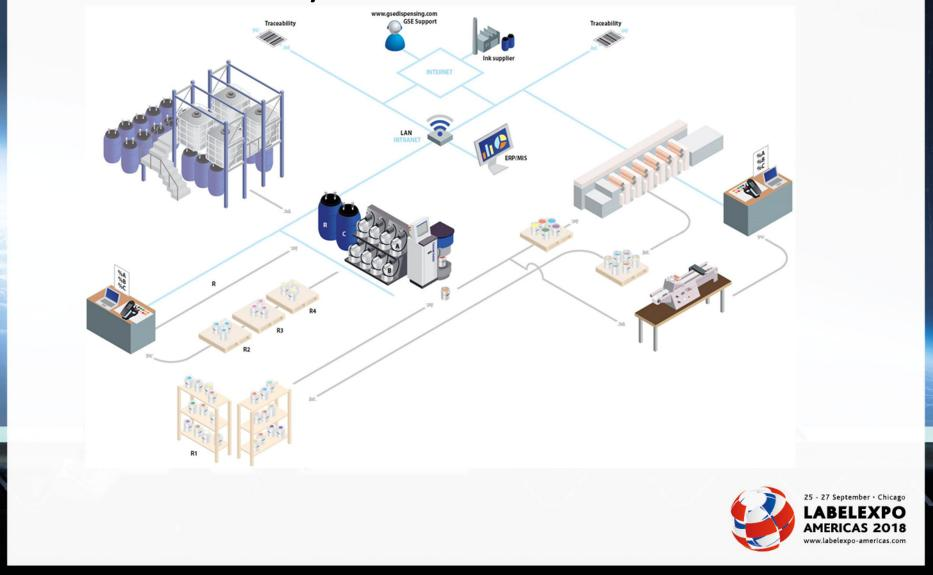
Color corrections

- Start to adjust press settings
- Correct formula in ink supply container manually
- Or with CFS
- Temporarily corrections to the container or permanent corrections to the formula
- Reorder with correct colour
- Reuse return containers with corrections





Traceability



Traceability

- Instant access to batch information of base components
- Batch-to-order or order-tobatch
- Traceability data including expiry dates and return ink containers used





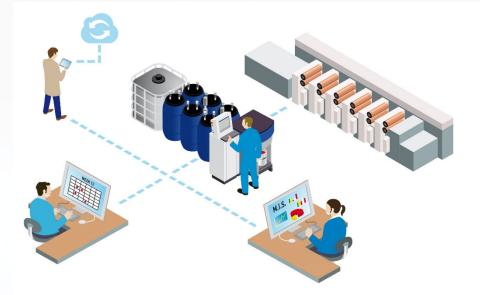
Example traceability report

			Traceabi	ility repo	ort for batch o	ode				
			C	tch code Component Name of first use Expiry	Batch-002B BC_002 Blue Blue 07-03-2017 12-12-2017					
Container	Parts	Weight Order			Formula		Produ	uced		Expiry
2/1 3/1 1/1 33/1 2/1 2/2 3/1 4/2	18.18 9.09 30.00 30.00 6.00 6.00 33.29 5.96	1.623 0.992 4.167 Test 2.700 0.893 Test 0.993 Test 0.992 0.059			REC_005 REC_007 REC_Compound REC_Compound REC_Macro REC_Macro REC_Macro		08-0 08-0 10-0 08-0 08-0 08-0	3-2017 11:34 3-2017 11:35 3-2017 11:42 3-2017 14:23 3-2017 11:28 3-2017 11:29 3-2017 16:25 3-2017 14:53	5:34 2:03 3:34 3:53 5:28 5:26	12-12-2017 02-05-2017 02-05-2017 02-05-2017 02-05-2017 19-03-2017 02-05-2017
			Trace	returns	on batch cod	e				
Return store Main store	Return location	Position Position-001	index nui 2	Container mber/index 22/1	Formula REC_Macro		Total contents 8.000	Weight 0.480	Parts 6.00	Expiry 02-05-2017
Main store Main store No. of items	Location Location 3	Position-001 Position-006	3 2	23/1 13/1	REC_007	Total	7.500 7.700 23.20	0.992 0.700 2.17	33.29 9.09	19-03-2017 02-05-2017
Total	3						23.20	2.17		
		B	atch code j	previous	and followin	g barrel				
				Next	barrel					
Batch code Batch-002C	Machine Test-IMS.NET	System 2	Mutation date 07-09-2017	9	Remaining 19.000	Expiry 12-01-20	18	New weight 219.000	Operator Operator	
				Previo	us barrel					
Batch code	Machine	System	Mutation date	9	Remaining			New weight		
Batch-002A	Test-IMS.NET	2	01-02-2017		189.416	12-10-20	17	289.416	Managem	nent



Road map to Lean ink logistics

- 1. Ink dispensing & ink management
- 2. Color management
- 3. Ink proofing
- 4. Business process integration





Summary: key benefits

- Reduce ink cost with up to 30% by
 - buying base components instead of ready-mixed inks
 - recycling return inks
 - minimizing stock
- Meet brand expectations in terms of color consistency and trace-ability
- Boost your press productivity by hundreds of hours
- Prevent rework and human errors





Thank you for your attention

For more information and demonstrations:

Hall A, Booth 558

www.gsedispensing.com www.printproofsolutions.com



